COUNCIL EXECUTIVE REPORT May 2023



INTRODUCTION

This issue of the Council Executive Report provides a summary of the Town's performance during May 2023. The information is organized in sections based on the Town's General Plan:

LAND MANAGEMENT: How Marana plans to use the land and where the Town expects growth.

BUILT ENVIRONMENT: Man-made structures built on the land. It is used to describe all structures, facilities and other physical infrastructure, and includes urban and rural development, telecommunications, utility networks, transportation systems, and sewer treatment and conveyance systems.

PEOPLE AND COMMUNITY: Marana values its citizens, businesses and visitors and strives to create a high quality of life. This theme ensures that citizen, business and visitor needs are addressed equally and includes public safety, parks and recreation, economic vitality and community involvement.

RESOURCE MANAGEMENT: Provides guidance in managing Marana's renewable and non-renewable resources. Elements include open space and trails, cultural resources, water resources and energy.

COUNCILMEMBERS

Mayor Ed Honea
Vice Mayor Jon Post
Councilmember Patti Comerford
Councilmember Jackie Craig
Councilmember John Officer
Councilmember Herb Kai
Councilmember Roxanne Ziegler

TABLE OF CONTENTS

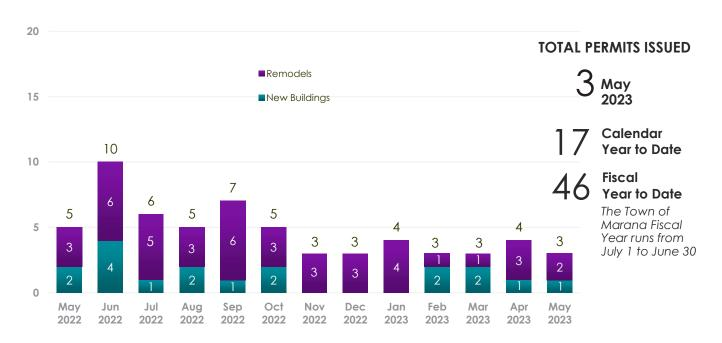
| LAND | MANAGEMENT | |
|-------|---|-----|
| | Development Projects | 4 |
| | | |
| BUILT | ENVIRONMENT | |
| | Capital Improvement Projects. | 5 |
| | Single Family Residential Permits - By Region | |
| | onigio ranni, kosaonia romini by kogion | 0 |
| PEOP | LE AND COMMUNITY | |
| | New Business Licenses. | . 7 |
| | Parks and Recreation | |
| | Animal Services | |
| | Ariiridi services | / |
| RES() | URCE MANAGEMENT | |
| | Water/Water Reclamation | Q |
| | Waler Waler Reclamation | 0 |

LAND MANAGEMENT

COMMERCIAL BUILDING PERMIT LOCATIONS - MAY 2023



COMMERCIAL BUILDING PERMIT - MONTHLY TREND



BUILT ENVIRONMENT

CAPITAL DESIGN & CONSTRUCTION REPORT

The following provides an update of major construction and design projects in the Town of Marana. Visit the <u>Current and Proposed Projects Map</u> for a comprehensive list.

DESIGN

1. Tangerine TI Improvements

Budget: \$6,600,000 **Status:** 60% Design

Fund Source: Developer, Transporation Funds

2. Tangerine Farms Rd, Extension

Budget: \$21,800,000 **Status:** 0% Design

Fund Source: Transportation Fund

3. Shared Use Path, CalPortland Extension

Budget: \$3,500,000 **Status:** 95% Design

Fund Source: Park Impact Fees

4. Tangerine Rd Widening, Phase 2

Budget: \$27,000,000 **Status:** 90% Design

Fund Source: Transportation Funds, RTA

5. El Rio Preserve Expansion

Budget: \$485,000 **Status:** 60% Design

Fund Source: General Fund

6. Marana Community Center/Aquatic Facility

Budget: \$64,000,000 **Status:** 60% Design

Fund Source: 1/2 Cent Sales Tax

7. Dove Mountain Blvd/Moore Rd Signal, North

Budget: \$740,250 Status: 5% Design

Fund Source: HSIP (Federal)

8. Honea Heights Park, East

Budget: \$1,050,000 **Status:** 0% Design

Fund Source: Park Impact Fees

9. El Rio Disc Golf

Budget: \$300,000 Status: 95% Design

Fund Source: General Fund

10. Twin Peaks Rd, Rattlesnake Pass Widening

Budget: \$37,282,000 **Status:** 80% Design

Fund Source: Impact Fees, Transportation Funds

11. El Rio Recreation Area Parking Lot

Budget: \$170,000 Status: 90% Design

Fund Source: General Fund

12. Tangerine Sky Park, Phase 2

Budget: \$1,300,000 **Status:** 0% Design

Fund Source: General Fund

CONSTRUCTION

1. North Marana Sewer Interceptoor

Budget: \$15,291,754 Status: 0% Construction

Fund Source: Wastewater Impact Fees

2. Gladden Farms Baseball Fields

Budget: \$1,200,000 Status: 0% Construction Fund Source: Impact Fees

3. MMC Drainage Improvements

Budget: \$686,597

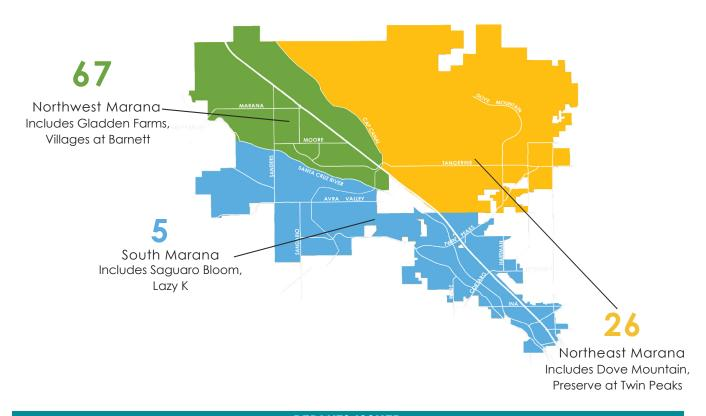
Status: 99% Construction **Fund Source:** General Fund

4. 2023 Pavement Preservation

Budget: \$1,853,000 Status: 0% Construction Fund Source: HURF

BUILT ENVIRONMENT

SINGLE FAMILY RESIDENTIAL PERMITS ISSUED IN MAY 2023



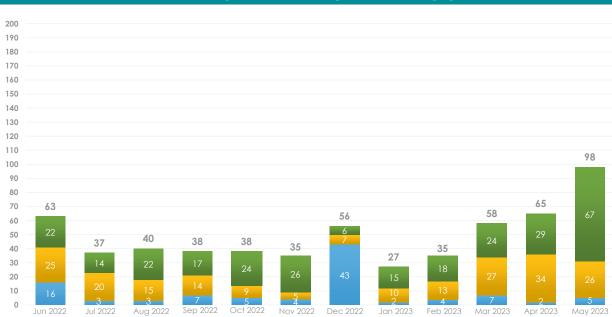
PERMITS ISSUED

98May 2023

283 Calendar Year to Date

527Fiscal Year 2023
Year to Date

12 MONTH PERMIT ACTIVITY BY REGION



PEOPLE AND COMMUNITY

NEW BUSINESS LICENSES

A total of 17 business licenses were filed in May.

Contractor: 4

Retail: 5

Service: 8

MARANA PARKS AND RECREATION

Parks and Recreation offer a variety of recreational and event opportunities for all community members. The following provides an update on Parks and Recreation activity for the month of May.

| 192 Recreation Program Registration (Includes sports & wellness, special interest, outdoor recreation, etc.) | | | | | |
|--|---------------------------------------|--|--|--|--|
| 1,037 | Senior Program Membership Check-In | | | | |
| 150 | Concerts in the Courtyard - May | | | | |
| 9,065 | Marana Shared Use Path Traffic | | | | |
| 1,365 | Tortolita Preserve | | | | |
| 905 | Pool Attendance | | | | |

| Total Reservations/Estimated Attendance | | |
|---|------------|--|
| Courts (Pickleball, Tennis, Basketball, Volleyball) | 79/2,020 | |
| Athletic Fields | 514/16,846 | |
| Ramadas | 177/5,737 | |
| | | |

MARANA ANIMAL SERVICES

Service Metrics - April 2023

Pet Licenses Issued: 270

Stray Pets: 20

Pet Adoptions: 5

Licensing Revenue: \$6,715.00 Program Donations: \$353.37

RESOURCE MANAGEMENT

WATER/WATER RECLAMATION

May 2023 Water Metrics

Water Meters Installed: 56

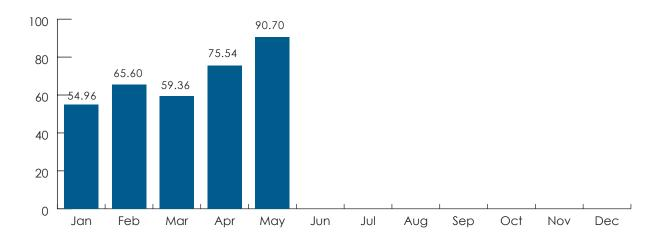
Sewer Cards Issued: 71

Water Customers: 10,920

Sewer Customers: 6,505

Total Water Gallons Billed: 91.67 million

Millions of Water Gallons Per Month



Water Usage By Type / May 2023

