COUNCIL EXECUTIVE REPORT April 2023

MARANA AZ

INTRODUCTION

This issue of the Council Executive Report provides a summary of the Town's performance during April 2023. The information is organized in sections based on the Town's General Plan:

LAND MANAGEMENT: How Marana plans to use the land and where the Town expects growth.

BUILT ENVIRONMENT: Man-made structures built on the land. It is used to describe all structures, facilities and other physical infrastructure, and includes urban and rural development, telecommunications, utility networks, transportation systems, and sewer treatment and conveyance systems.

PEOPLE AND COMMUNITY: Marana values its citizens, businesses and visitors and strives to create a high quality of life. This theme ensures that citizen, business and visitor needs are addressed equally and includes public safety, parks and recreation, economic vitality and community involvement.

RESOURCE MANAGEMENT: Provides guidance in managing Marana's renewable and non-renewable resources. Elements include open space and trails, cultural resources, water resources and energy.

COUNCILMEMBERS

Mayor Ed Honea
Vice Mayor Jon Post
Councilmember Patti Comerford
Councilmember Jackie Craig
Councilmember John Officer
Councilmember Herb Kai
Councilmember Roxanne Ziegler

TABLE OF CONTENTS

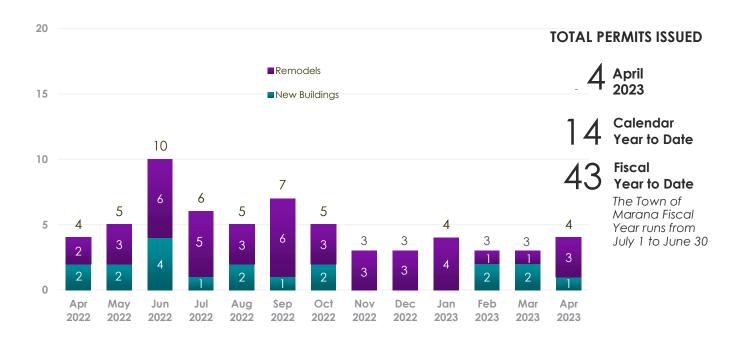
LAND	MANAGEMENT	
	Development Projects	4
BUILT	ENVIRONMENT	
	Capital Improvement Projects.	5
	Single Family Residential Permits - By Region	
	onigio ranni, kosaonia romini by kogion	0
PEOP	LE AND COMMUNITY	
	New Business Licenses.	. 7
	Parks and Recreation	
	Animal Services	
	Ariiridi services	/
RES()	URCE MANAGEMENT	
	Water/Water Reclamation	Q
	Waler Waler Reclamation	0

LAND MANAGEMENT

COMMERCIAL BUILDING PERMIT LOCATIONS - APRIL 2023



COMMERCIAL BUILDING PERMIT - MONTHLY TREND



BUILT ENVIRONMENT

CAPITAL DESIGN & CONSTRUCTION REPORT

The following provides an update of major construction and design projects in the Town of Marana. Visit the <u>Current and Proposed Projects Map</u> for a comprehensive list.

DESIGN

1. Tangerine TI Improvements

Budget: \$7,000,000 **Status:** 60% Design

Fund Source: Developer, Transporation Funds

2. Tangerine Farms Rd, Extension

Budget: \$21,800,000 **Status:** 0% Design

Fund Source: Transportation Fund

3. Shared Use Path, CalPortland Extension

Budget: \$3,500,000 **Status:** 95% Design

Fund Source: Park Impact Fees

4. Tangerine Rd Widening, Phase 2

Budget: \$27,000,000 **Status:** 60% Design

Fund Source: Transportation Funds, RTA

5. El Rio Preserve Expansion

Budget: \$485,000 **Status:** 25% Design

Fund Source: General Fund

6. Marana Community Center/Aquatic Facility

Budget: \$64,000,000 **Status:** 55% Design

Fund Source: 1/2 Cent Sales Tax

7. Rillito Village Tr Drainage Improvements

Budget: \$846,465 **Status:** 90% Design

Fund Source: Transportation Fund

CONSTRUCTION

1. Airport (PAPIs/MIRLs, Beacon)

Budget: \$1,750,000 **Status:** 99% Construction **Fund Source:** FAA, ADOT, TOM

2. Gladden Farms Baseball Fields

Budget: \$1,200,000 Status: 0% Construction Fund Source: Impact Fees

8. Honea Heights Park, East

Budget: \$1,050,000 **Status:** 0% Design

Fund Source: Park Impact Fees

9. El Rio Disc Golf

Budget: \$300,000 Status: 75% Design

Fund Source: General Fund

10. Twin Peaks Rd, Rattlesnake Pass Widening

Budget: \$18,000,000 **Status:** 80% Design

Fund Source: Impact Fees, Transportation Funds

11. El Rio Recreation Area Parking Lot

Budget: \$170,000 Status: 90% Design

Fund Source: General Fund

12. Tangerine Sky Park, Phase 2

Budget: \$1,300,000 **Status:** 0% Design

Fund Source: General Fund

3. MMC Drainage Improvements

Budget: \$686,597

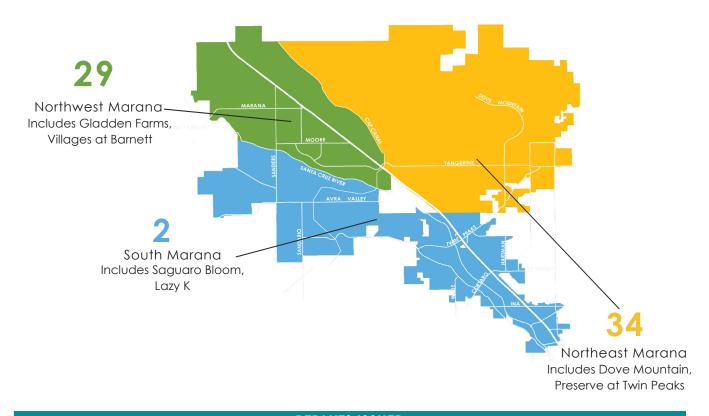
Status: 99% Construction **Fund Source:** General Fund

4. 2023 Pavement Preservation

Budget: \$1,853,000 Status: 0% Construction Fund Source: HURF

BUILT ENVIRONMENT

SINGLE FAMILY RESIDENTIAL PERMITS ISSUED IN APRIL 2023



PERMITS ISSUED

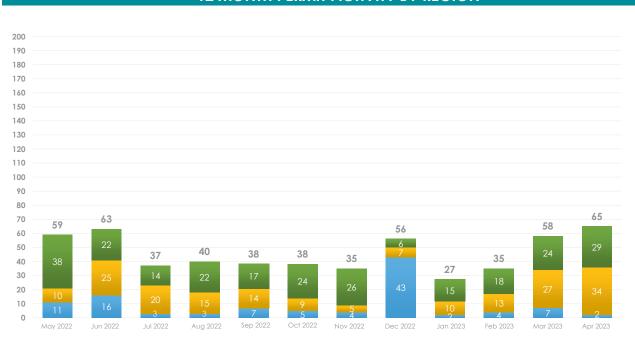
65A p r i l 2023

185

Calendar Year to Date 429

Fiscal Year 2023 Year to Date

12 MONTH PERMIT ACTIVITY BY REGION



PEOPLE AND COMMUNITY

NEW BUSINESS LICENSES

A total of 29 business licenses were filed in April.

Contractor: 9

Mobile Food Vendor: 3

Retail: 4

Service: 13

MARANA PARKS AND RECREATION

Parks and Recreation offer a variety of recreational and event opportunities for all community members. The following provides an update on Parks and Recreation activity for the month of April.

365	Re	CI	reation	Progra	m
	Re	g	istration	1	
(Includes	sports	&	wellness,	special	interest
	outdo	or	recreatior	n, etc.)	

1,139	Senior Program
•	Membership Check-In

150	Concerts in the
	Courtyard - April

10,205 Marana Shared Use Path Traffic

2,018 Tortolita Preserve

Total Basaniations	/Estimated	Attandanaa
Total Reservations	/ ESIII II GI E G	Anendance

Courts (Pickleball, Tennis, Basketball, Volleyball)	130/3,140
Athletic Fields	503/16,342
Ramadas	231/7,401

MARANA ANIMAL SERVICES

Service Metrics - March 2023

Pet Licenses Issued: 318

Stray Pets: 45

Pet Adoptions: 8

Licensing Revenue: \$7,940.00 Program Donations: \$523.00

7

RESOURCE MANAGEMENT

WATER/WATER RECLAMATION

April 2023 Water Metrics

Water Meters Installed: 23

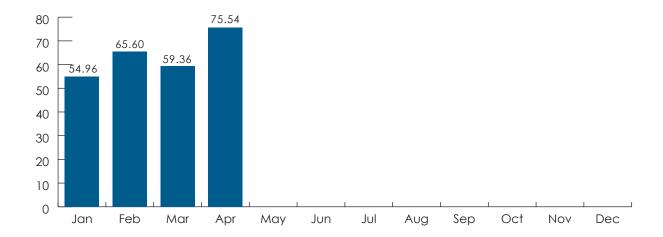
Sewer Cards Issued: 19

Water Customers: 10,862

Sewer Customers: 6,465

Total Water Gallons Billed: 77.29 million

Millions of Water Gallons Per Month



Water Usage By Type / April 2023

