EXECUTIVE REPORT



MARCH 2016

INTRODUCTION

This issue of the Council Executive Report provides a summary of the Town's performance during March 2016. The information is organized in sections based on the Town's General Plan:

LAND MANAGEMENT: How Marana plans to use the land and where the Town expects growth.

BUILT ENVIRONMENT: Man-made structures built on the land. It is used to describe all structures, facilities and other physical infrastructure, and includes urban and rural development, telecommunications, utility networks, transportation systems, and sewer treatment and conveyance systems.

PEOPLE AND COMMUNITY: Marana values its citizens, businesses and visitors and strives to create a high quality of life. This theme ensures that citizen, business and visitor needs are addressed equally and includes public safety, parks and recreation, economic vitality and community involvement.

RESOURCE MANAGEMENT: Provides guidance in managing Marana's renewable and non-renewable resources. Elements include open space and trails, cultural resources, water resources and energy.

NATURAL SYSTEMS: Natural resources that we rely on to exist: land, air, water and biological systems.

COUNCILMEMBERS

Mayor Ed Honea Vice Mayor Jon Post Councilmember David Bowen Councilmember Patti Comerford Councilmember Herb Kai Councilmember Carol McGorray Councilmember Roxanne Ziegler

TABLE OF CONTENTS

AND MANAGEMENT	
New Submittals	4
UILT ENVIRONMENT	
Activities	
Single Family Residential Permit Reports	6
Permits Issued - March	7
PEOPLE AND COMMUNITY	
PUBLIC SERVICES AND SAFETY	
Crime Report	8
Citizen Requests	9
ECONOMIC VITALITY	
Business Licenses	10
RESOURCE MANAGEMENT	
Water New Connections	11
Water Service Provision	12

Report developed by:

Gilbert Davidson, Town Manager Tony Hunter, Management Assistant Ramon Armenta, Graphic Designer

LAND MANAGEMENT

This table outlines Development Services projects in March. Projects can be in process for various lengths of time and will show up for several months after initial submittal until completed.

PROJECT	DESCRIPTION	STATUS
DEVELOPMENT PLAN Marana Assisted Living Development Plan	Salem Marana Investments is developing a 101,350SF assisted living facility with 118 beds on four acres within Continental Crossing Final Plat, west of Silverbell Road at Continental Reserve Loop.	Waiting for Final Submittal
PLAT		
Saguaro Bloom 8A Final Plat	DR Horton is re-subdividing Block 8A of Saguaro Bloom in order to increase the common area open space by reducing the number of lots.	Waiting for 3rd submittal
Olding/Pisciotta Estates Final Plat	James Olding has resubmitted a 10 acre, four lot, custom home subdivision plat that has been dormant for over six years.	Waiting for 5th submittal
Yoem Subdivision Final Plat	The Pascua Yaqui Tribe is resubdividing their land, located at the northeast corner of the Barnett Rd and Sandario Rd intersection, into 25 lots and associated common area.	To Town Council April 5th
Blue Agave at Dove Mountain Final Plat	Cottonwood Properties is platting a 65.4 acre, private street subdivision with 183 lots located off of Dove Mountain Blvd. in the southwest corner of the Specific Plan area.	To Town Council April 5th
Del Webb at Dove Mountain V Preliminary Plat	The fifth phase of the Del Webb subdivision that plats an additional 68 lots on 26 acres of land in Dove Mountain.	Waiting for 2nd Submittal
DeAnza Preliminary Plat	Red Point Development is platting a 131.6 acre subdivision located on the west side of Hartman Lane. Fourteen custom home sites are planned north of the Hardy Wash as well as 251 homes sites and a new flood channel are south of the Hardy Wash.	To Town Council April 19th
Twin Peaks Vista	Mr. and Mrs. Richard Neter are platting a 24 acre, private street subdivision with 58 lots on the west side of Twin Peaks Road at Camino de Manana.	Waiting for 2nd submittal
REZONING		
Twin Peaks Estates	Manana Property, LLC plans to rezone 45 acres of land for an 86 lot, residential subdivision located on the southeast side of Camino de Manana, east of the Twin Peaks Rd intersection.	Waiting for 2nd submittal
Camino de Oeste	Pulte Homes proposes to rezone 72 acres of land located north of Cortaro Farms Rd between Camino de Oeste and Hartman Lane for a residential subdivision with 145 lots.	Waiting for 2nd Submittal

BUILT ENVIRONMENT

CIP CONSTRUCTION REPORT

The table tracks the process of major construction and design projects in the Town of Marana.

FY2017 Project Percent **Project Name** Complete April May June July Aug Sept Ina Rd and Bridge, Silverbell Rd To 20% I-10 Construct 5% Tangerine Corridor Community Park Construct Design 30% Constructed Recharge for Effluent Construct Tangerine/Downtown Sewer 32.41% Convey - Phase 1 Construct Tangerine/Downtown Sewer 25% Convey - Phase 2 Contract Construct Twin Peaks Rd Shared Use Path 30% Construct Access Honea Heights Emergency Sewer 62.37% Prog As needed service 1% Marana Public Safety Facility Design 2016 Pavement Preservation 50% Construct Advertise Contract Construct 10% Marana Road Realignment Design Ora Mae Harn Park Parking Reconstruct 0% Contract Construct Camino Martin/ Jeremy Place 30% Reconstruction Construct Cracker Barrel Rd Pavement 30% Advertise Contract Restoration Design Santa Cruz River Shared Use Path 30% Phase III Real Property/Waiting on the State of Arizona 30% SUP EL Rio to Avra Valley Road Construct Contract Tangerine Rd.: I-10 to La Canada 15% (Design) (Phase 1) Tangerine Rd.: I-10 to La Canada Construct (Construction)

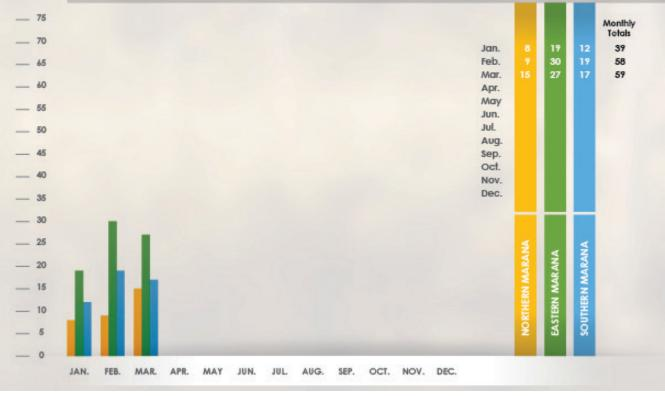


SINGLE-FAMILY RESIDENTIAL PERMITS REPORT

2016



BAR CHART - MONTHLY TOTALS





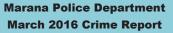
PEOPLE AND COMMUNITY

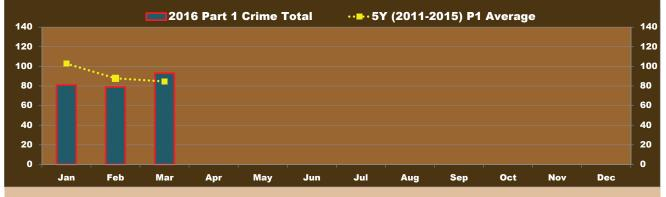
PUBLIC SERVICES AND SAFETY Crime Data – March 2016

March Summary:

• Part 1 crime trended nearly 10% above our five year average. A majority of the increase was the result of an above average month for shoplifting calls/arrests (40% higher than the five year monthly average). We also had two armed robberies in March, one of the In-N-Out Burger restaurant on Cortaro and the other of the Walmart Neighborhood Market on Ina Rd. No arrests have been made in either case at this time. There were no other significant trends or cases in the month of March.

CRIME	Jan	Feb	Mar	Apr	May	Jun	Jul	Aug	Sep	Oct	Nov	Dec	Total
2016 Part 1 Crime Total	81	79	93	0	0	0	0	0	0	0	0	0	253
5Y (2011-2015) P1 Average	103	88	85										
Homicide	0	0	0										0
Sexual Assault	0	0	2										2
Robbery	1	1	2										4
Aggravated Assault	1	1	2										4
Burglary	4	5	5										14
Larceny (exc. Shoplifting)	41	40	34										115
Larceny/Shoplifting	30	27	46										103
Motor Vehicle Theft	4	5	2										11
Arson	0	0	0										0
*Rec MV Theft	2	4	1										7





Data Source/Extraction Date: Spillman OBSV, 04/05/16. Data displayed reflect case counts. Crime counts may change pending quality control and reclassifications.

Crime counts may differ from MPD Record's Unit counts provided to FBI based on Uniform Crime Reporting Scoring Criteria.

*Motor Vehicle Recoveries are not included in Part One Crime Total.

Crime Analyst Janice Moser

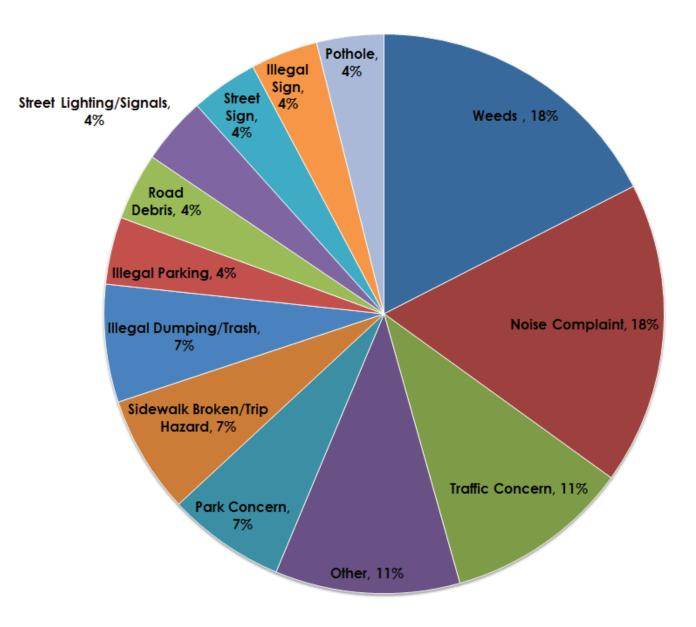
PEOPLE AND COMMUNITY

PUBLIC SERVICES AND SAFETY

Citizen Requests Metrics – March 2016

Total Reports Submitted:	22
Total Reports Closed:	19
Average reports submitted per day:	0.7
Average time to close (in days):	2.33

BREAKDOWN OF REQUEST TYPES



**For a full-text report of individual citizen requests, please contact the Town Manager's Office.

ECONOMIC VITALITY

BUSINESS LICENSES:

The following filed business licenses in March.

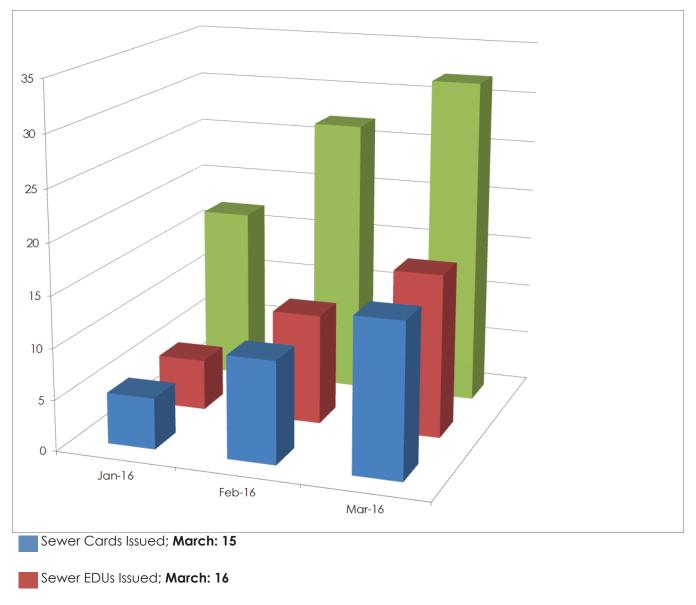
NAME NEW SUN ENERGIES	BUSINESS TYPE	CITY OF ORIGIN	STATE OF ORIGIN
NEW SUN ENERGIES	CONTRACTOR	TEMPE	AZ
ET ENVIRONMENTAL CORPORATION	CONTRACTOR	ATLANTA	GA
CITY DEMO COMPANY LLC	CONTRACTOR	IUCSON	AZ
	CONTRACTOR		AZ
WAL-CO PAINTING LLC JAMES HUNT CONSTRUCTION	CONTRACTOR		AZ OH
APCON CONSTRUCTION CO INC	CONTRACTOR CONTRACTOR	TUCSON	AZ
FIRST AMERICAN DESIGN & CONST	CONTRACTOR	ORO VALLEY	AZ
TODD BENJAMIN WHITMOYER	MASSAGE MANAGER	TUCSON	AZ
TOTES & TRENDS	PEDDLER	BENSON	AZ
PINK LASSO	PEDDLER	TUCSON	AZ
JMB'S SANTA MARIA STYLE BBQ	PEDDLER	TUCSON	AZ
	PEDDLER	TUCSON	AZ
HANDS ON CREATIONS			AZ
AL LEATHER CRAFTS			AZ AZ
PATRICIA ANDVADE REYES			AZ
STAR KETTI E CORN	PEDDIER	TUCSON	AZ
BIG PAPA CONCESSIONS	PEDDLER	MARICOPA	AZ
CM CAPTURED MEMORIES	PEDDLER	MARANA	AZ
LADNYPANI	PEDDLER	VAIL	AZ
THRILL QUEST	PEDDLER	TUCSON	AZ
MARK IRONS PENCIL ARI	PEDDLER	IUCSON	AZ
			AZ AZ
		GLENDALE	AZ
DR PLUMBING	PEDDIER	MARANA	AZ
DOG DYNASTY LLC	PEDDLER	TUCSON	AZ
RAYMAR CREATIONS INC	PEDDLER	TUCSON	AZ
CACTUS CREATIONS	PEDDLER	TUCSON	AZ
WYLY COYOTE CONCESSIONS	PEDDLER	ESTES PARK	CO
FIRST AMERICAN DESIGN & CONST TODD BENJAMIN WHITMOYER TOTES & TRENDS PINK LASSO JMB'S SANTA MARIA STYLE BBQ JAKES DONUTS HANDS ON CREATIONS AZ LEATHER CRAFTS SHELBY REED PATRICIA ANDVADE REYES STAR KETTLE CORN BIG PAPA CONCESSIONS CM CAPTURED MEMORIES LADNYPANI THRILL QUEST MARK IRONS PENCIL ART BLINGS & THINGS NICOLE FOLETTA KAYLA SCHROEDER DR PLUMBING DOG DYNASTY LLC RAYMAR CREATIONS INC CACTUS CREATIONS WYLY COYOTE CONCESSIONS ANDIAMO PIZZA TACO BELL GOLDEN CORRAL #932 STRUCTURE MINERALS LLC ALIEN VAPE OVER INGRAM TACTICAL MARANA CHEVRON GOOD 2 GO SMART PARTS PC DEVIS IMPORT AND EXPORT AREA SAFE & LOCK SERVICE LLC SUN TAP WATER SYSTEMS DEAD SEA MINERALS TRIPLE L FEED & SUPPLY 2	PEDDLER	ATLANTA TUCSON PHOENIX PHOENIX CINCINNATI TUCSON ORO VALLEY TUCSON BENSON TUCSON TUCSON TUCSON TUCSON TUCSON MARANA GLENDALE PHOENIX TUCSON MARANA VAIL TUCSON MARANA VAIL TUCSON TUCSON MARANA SCOTTSDALE GLENDALE MARANA SCOTTSDALE GLENDALE MARANA SCOTTSDALE GLENDALE MARANA TUCSON TUCSON TUCSON TUCSON TUCSON TUCSON TUCSON TUCSON TUCSON MARANA MARANA MARANA MARANA MARANA MARANA MARANA MARANA MARANA MARANA MARANA MARANA MARANA MARANA TUCSON TUCSON MARANA MARANA MARANA MARANA	AZ
TACO BELL		MARANA	AZ AZ
STRUCTURE MINERALS LLC	RETAIL		AZ
ALIEN VAPE OVER	RETAIL	MARANA	AZ
INGRAM TACTICAL	RETAIL	MARANA	AZ
MARANA CHEVRON	RETAIL	MARANA	AZ
GOOD 2 GO	RETAIL	MARANA	AZ
SMART PARTS PC	RETAIL	TUCSON	AZ
	RETAIL	MARANA	AZ
AREA SAFE & LOCK SERVICE LLC		TUCSON	AZ AZ
DEAD SEA MINERALS	RETAIL	MARANA	AZ
TRIPLE L FEED & SUPPLY 2	RETAIL	MARANA	AZ
TRIPLE L FEED & SUPPLY 1	RETAIL	MARANA	AZ
LANDSCAPES BY RICK INC	SERVICE	ORO VALLEY	AZ
CM CONSULTING	SERVICE	MARANA	AZ
POWERFUL CHOICES	SERVICE	CATALINA	AZ
S&D ELECTRIC INC	SERVICE	TUCSON	AZ
LLI HEATING & COOLING LLC DOVE MOUNTAIN CHIROPRACTIC	SERVICE SERVICE	TUCSON MARANA	AZ AZ
ACE ACOUSTICS INC	SERVICE	PHOENIX METRO AREA	AZ
LENNOX NATIONAL ACCOUNT	SERVICE	TEMPE	AZ
TAB TILE & STONE LLC	SERVICE	TUCSON	AZ
WAGNER FREELANCING	SERVICE	TUCSON	AZ
BEEHIVES HOMES OF MARANA	SERVICE	TUCSON	AZ
K-G MASONRY	SERVICE	TUCSON	AZ
LEBRECK PAINTING INC	SERVICE		AZ
SMART HOUSE CONSULTANT LLC HOOK CRANE SERVICE INC	SERVICE SERVICE	MARANA TUCSON	AZ AZ
NORTHSIDE TILE INC	SERVICE	MARANA	AZ
SONORAN SUNSET TILE INC	SERVICE	ORO VALLEY	AZ
AEC ELECTRIC	SERVICE	PHOENIX	AZ
VALLEY OF THE SUN MH /RV	REAL ESTATE	MARANA	AZ
10			

RESOURCE MANAGEMENT

WATER

New Connections:

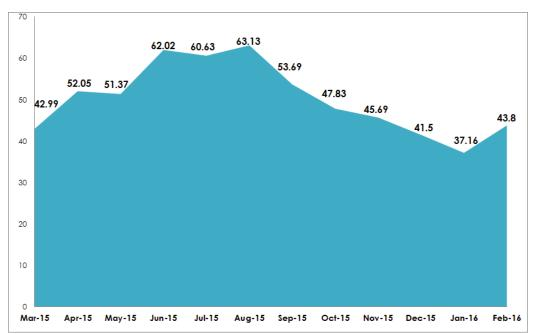
The chart below shows the number of water meters installed, sewer cards issued, and sewer equivalent dwelling units for the given month. A sewer card is issued during the building permit process for projects that are within the Town's service area, allowing the project to connect to the system. The impact fees associated with these cards are based on meter size, 5/8", ³/₄", 1", etc. The impact fees that went into effect on August 1, 2014 allow the Utilities Department to better track the revenue and capacity related to sewer cards issued through Equivalent Dwelling Units (EDUs). A 5/8" meter is the standard and has a value of 1 EDU, each larger meter size is then based off of this 1 EDU. The red bar shows the sewer EDUs for the cards issued during that month. The EDU measurement more accurately reflects the revenues collected and the capacity at the Marana Wastewater Treatment Facility.



Water Meters Installed; March: 32

SERVICE PROVISION

The following two figures give a picture of the status of the Water Department each month. This data will always be shown through the previous month due to data processing times. The graph below shows the gallons that the department has billed for that month. This is shown in millions of gallons per month, and reflects what the department is intending to collect for water commodity revenue. This information allows the department to track the water produced vs. the water for which the department is compensated.



MILLIONS OF GALLONS BILLED PER MONTH

The chart below shows the number of customers billed each month. These numbers fluctuate month to month for a few reasons; new meter connections from new homes, customers moving in and opening accounts, and customers moving out and closing accounts. These two figures, coupled with the data from the water and sewer meter connections chart, give an overall, high-level, snapshot of the status of the department.

2013-2010	WAILK & SLULI	COSTOMERS
DATE	WATER CUSTOMERS	SEWER CUSTOMERS
2015 Mar	6,267	2,398
2015 Apr	6,292	2,445
2015 May	6,364	2,469
2015 June	6,419	2,499
2015 July	6,429	2,508
2015 Aug	6,458	2,531
2015 Sept	6,479	2,545
2015 Oct	6,490	2,552
2015 Nov	6,490	2,558
2015 Dec	6,512	2,570
2016 Jan	6,511	2,578
2016 Feb	6,533	2,574

2015-2016 WATER & SEWER CUSTOMERS