# EXECUTIVE R E P O R T



JUNE 2016

# INTRODUCTION

This issue of the Council Executive Report provides a summary of the Town's performance during June 2016. The information is organized in sections based on the Town's General Plan:

**LAND MANAGEMENT:** How Marana plans to use the land and where the Town expects growth.

**BUILT ENVIRONMENT:** Man-made structures built on the land. It is used to describe all structures, facilities and other physical infrastructure, and includes urban and rural development, telecommunications, utility networks, transportation systems, and sewer treatment and conveyance systems.

**PEOPLE AND COMMUNITY:** Marana values its citizens, businesses and visitors and strives to create a high quality of life. This theme ensures that citizen, business and visitor needs are addressed equally and includes public safety, parks and recreation, economic vitality and community involvement.

**RESOURCE MANAGEMENT:** Provides guidance in managing Marana's renewable and non-renewable resources. Elements include open space and trails, cultural resources, water resources and energy.

**NATURAL SYSTEMS:** Natural resources that we rely on to exist: land, air, water and biological systems.

# COUNCILMEMBERS

Mayor Ed Honea
Vice Mayor Jon Post
Councilmember David Bowen
Councilmember Patti Comerford
Councilmember Herb Kai
Councilmember Carol McGorray
Councilmember Roxanne Ziegler

# TABLE OF CONTENTS

NEWS UPDATE	4
LAND MANAGEMENT  New Submittals	5
BUILT ENVIRONMENT	
Activities	6
Single Family Residential Permit Reports	7
Permits Issued - June	8
PEOPLE AND COMMUNITY	
PUBLIC SERVICES AND SAFETY	
Crime Report	9
Citizen Requests	
ECONOMIC VITALITY	
Business Licenses	11
RESOURCE MANAGEMENT	
Water New Connections	12
Water Service Provision	

# Report developed by:

Gilbert Davidson, Town Manager Tony Hunter, Management Assistant Ramon Armenta, Graphic Designer

# **NEWS UPDATE**

Summary of important news for the month of June.

#### MARANA OFFICER WINS SRO OF THE YEAR

During the 2016 Arizona School Resource Officer Association Conference on June 21, Marana Police Department's own Melissa Larkin received the School Resource Officer of the Year Award. This recognition honors Officer Larkin's dedication and service to the students and community of Marana Middle School.

Officer Larkin recently completed her second year working with seventh and eighth grade students at Marana Middle School. In her time at this school, she has not only forged strong relationships with students, parents, teachers, and staff, but she has also gone above and beyond the call of duty. The federal grant which funds her position requires that she teach 180 hours each school year. Last year, she clocked a total of 240 hours.

"I teach an internet safety class which every seventh grader will take at some point. There are over 500 seventh graders at Marana Middle, and every one of them will spend time in my classroom," stated Officer Larkin.

"We talk a lot about the legal ramifications of cyber-bullying and sexting. We address how to avoid predators on social media. Overall, I want my students to be informed users of the powerful tools available online, not scared of them. I try to use a debate-based approach in my instruction, so that students can grapple with the challenging questions around using the internet appropriately."

Whether she's maintaining a safe environment, building relationships, helping sort out middle school drama, or educating students on the importance of making good choices, Officer Larkin's role in the education environment makes a tremendous difference for the community she serves. Police officers and teachers are natural allies, but that doesn't mean they always understand each other. At Marana Middle, though, they do. Everyone, from the receptionist who has worked at the school for 17 years to the principal who just started last August, knows and trusts Officer Larkin. She's part of the "Falcon Family," as they like to say.

#### LANDFILL FEE INCREASE

The Marana Regional Landfill's customer vehicle flat fee will be increasing from the current \$10.17 to \$10.33 effective July 1, 2016. Reflecting the recent 1.6% increase in the national Consumer Price Index (CPI), this increase is in accordance with the Landfill's development agreement with the Town, which stipulates the "Vehicle Flat Fee shall be subject to annual upwards adjustment by an amount equal to any positive change in the CPI."

# LAND MANAGEMENT

This table outlines Development Services projects in June. Projects can be in process for various lengths of time and will show up for several months after initial submittal until completed.

PROJECT	DESCRIPTION	STATUS
<b>DEVELOPMENT PLAN</b> Marana Technology Campus Dev. Plan	Planned as phase one, Doug Gratzer is proposing the development of a 20,000SF office-warehouse on five acres of land located on the west side of Breakers Road.	Waiting for 2nd Submittal
PLAT		
Saguaro Bloom Block 3 Preliminary Plat	create 141 lots and common area on 39.7 acres of	1st submittal in review
Saguaro Bloom 8A Final Plat		Waiting for final submittal
Olding/Pisciotta Estates Final Plat	James Olding has resubmitted a 10 acre, four lot, custom home subdivision plat that has been dormant for over six years.	Waiting for 5th submittal
Mountain V Final	The fifth phase of the Del Webb subdivision plats an additional 41 lots on 15.5 acres of land in Dove Mountain and will bring the overall subdivision platted lot count up to 384.	Waiting for 2nd submittal
Twin Peaks Vista	Mr. and Mrs. Richard Neter are platting a 24 acre, private street subdivision with 58 lots on the west side of Twin Peaks Road at Camino de Manana.	Waiting for 2nd submittal
REZONING		
Twin Peaks Oasis	AJS Oasis, LLC proposes to rezone 36.8 acres of land located on the east side of Twin Peaks Rd, north of the Oasis Rd intersection, for a residential subdivision with 74 lots.	To Town Council 8/2/16
Camino de Oeste	Pulte Homes proposes to rezone 72 acres of land located north of Cortaro Farms Rd between Camino de Oeste and Hartman Lane for a residential subdivision with 145 lots.	To Town Council 8/2/16
Twin Peaks & Lambert	Meritage Homes proposes to rezone 34.2 acres of land located on the east side of Twin Peaks Rd, at the Decker Drive intersection, for a residential subdivision with 58 lots.	1st submittal in review
Twin Peaks Estates	Marana Property, LLC proposes to rezone 45 acres of land located on the southeast side of Camino de Manana, east of the Twin Peaks Rd intersection, for a residential subdivision with 86 lots.	Waiting for 2nd submittal

# **BUILT ENVIRONMENT**

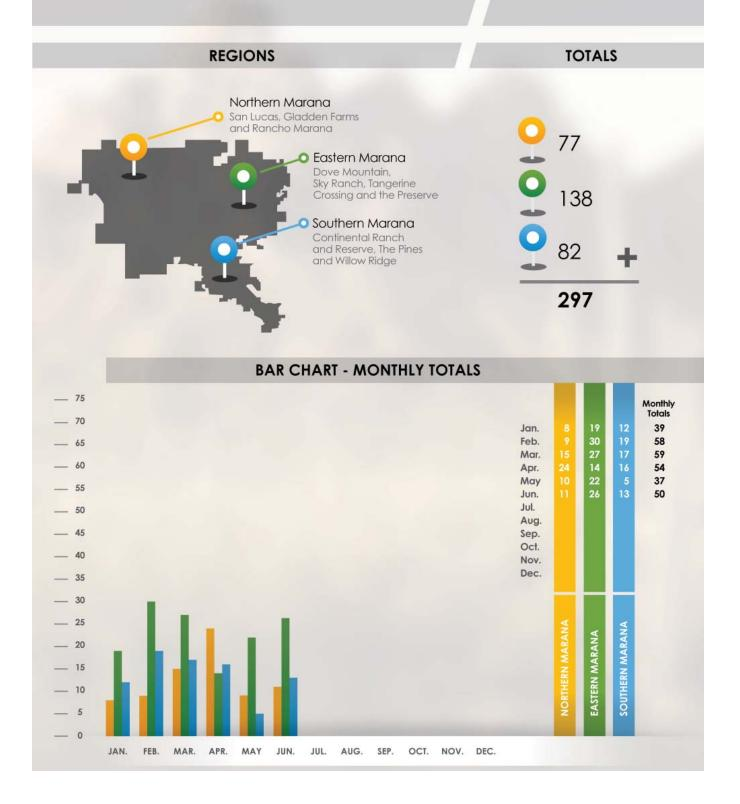
## CIP CONSTRUCTION REPORT

The table tracks the process of major design and construction projects in the Town of Marana.

		Design	FY2017					
Project Name - Design	Project Budget	Percent Complete	July	Aug	Sept	Oct	Nov	Dec
Tangerine/Downtown Sewer Convey - Phase 2	6,500,000	99.99%	Advertise	Contract		Con	struct	
Tangerine Sky Community Park	3,211,963	60%		Design			Construct	
Cracker Barrel Rd Pavement Restoration	848,000	99%	De	sign	Advertise	Contract	Co	nstruct
Marana Road Realignment	1,717,000	60%		Design			Advertise	Contract
Marana Public Safety Facility	23,820,000	2%		De	esign			
Santa Cruz River Shared Use Path Phase III	1,772,723	99%	De	sign				
			FY2017					
Project Name - Construction	Project Budget	Design Percent Complete	July	Aug	Sept	Oct	Nov	Dec
Tangerine Rd.: I-10 to La Canada Phase 1, (Construction)	59,500,000	10%	Con	struct				
Tangerine/Downtown Sewer Convey - Phase 1	6,500,000	45%	Construct					
Camino Martin/ Jeremy Place Reconstruction	805,000	90%	Construct					
Ora Mae Harn Park Parking Reconstruct	235,000	90%	Construct					
SUP EL Rio to Avra Valley Road	1,189,765	100%	Advertise	Contract		Con	struct	



# SINGLE-FAMILY RESIDENTIAL PERMITS REPORT





#### **PERMITS ISSUED**

# JUN



## PEOPLE AND COMMUNITY

#### PUBLIC SERVICES AND SAFETY

Crime Data - June 2016

The month of June saw lower than average Part One crime rates. In fact, rates were thirty percent lower than the five-year average. The reduction is largely attributable to unusually low rates of burglary (break-ins of businesses or residences), shopliftings, and other thefts (i.e. car break-ins, etc.). However, one armed robbery did occur, bringing the year-to-date total to eight incidents. This total represents a 100% increase from last year at this time. There does not seem to be a pattern or connection among any of the robberies. Additionally, with the exception of the most recent robbery, all other robbery cases have been closed by arrests.

In an effort to address this increase, MPD conducted special deployments in Marana's business districts and made personal contact with every business. The department also provided safety and prevention information to educate business owners and employees. The effectiveness of these special deployment efforts will be evaluated on an on-going basis.



May Data Source/Extraction Date: Spillman OBSV, 07/01/16. Data displayed reflect case counts. Crime counts may change pending quality control and reclassifications.

Jun

Jul

Aug

Sep

Oct

Crime counts may differ from MPD Record's Unit counts provided to FBI based on Uniform Crime Reporting Scoring Criteria.

Apr

\*Motor Vehicle Recoveries are not included in Part One Crime Total.

Mar

Jan

Crime Analyst Janice Moser

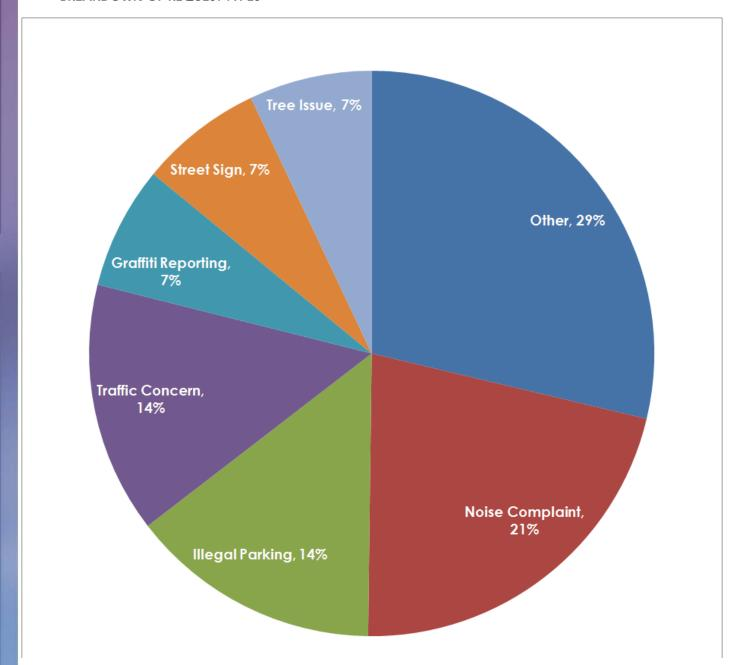
# PEOPLE AND COMMUNITY

#### PUBLIC SERVICES AND SAFETY

Citizen Requests Metrics - June 2016

Total Reports Submitted: 14
Total Reports Closed: 12
Average reports submitted per day: 0.452
Average time to close (in days): 6

#### **BREAKDOWN OF REQUEST TYPES**



<sup>\*\*</sup>For a full-text report of individual citizen requests, please contact the Town Manager's Office.

# **ECONOMIC VITALITY**

#### **BUSINESS LICENSES:**

The following filed business licenses in June.

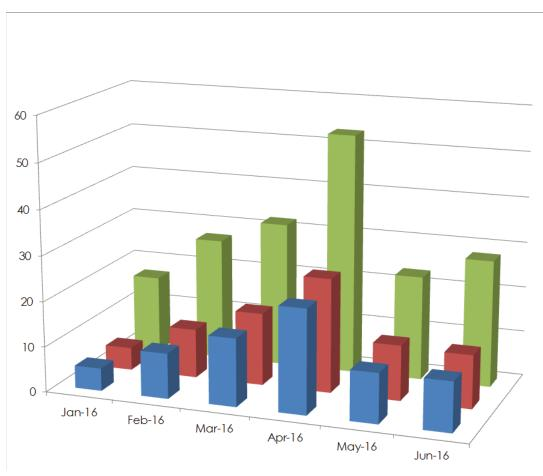
NAME RI CSI LLC	BUSINESS TYPE	CITY OF ORIGIN	STATE OF ORIGIN
RI CSI LLC	COMM. REAL ESTATE	SAN DIEGO MARANA MESA TUCSON PHOENIX TUCSON TUCSON TUCSON TUCSON TUCSON MARANA TUCSON MARANA TUCSON	CA
COUNTYWIDE RENOVATION	CONTRACTOR	MARANA	AZ
	CONTRACTOR	MESA	AZ
KACHINA WALL SYSTEMS LLC MONZURES COMPANY LLC	CONTRACTOR	TUCSON	AZ
MONZURES COMPANY LLC	CONTRACTOR	PHOENIX	AZ
PUREBUILD INC	CONTRACTOR	TUCSON	AZ
SCBS LLC	CONTRACTOR	TUCSON	AZ
AME ELECTRICAL CONTRACTING INC	CONTRACTOR	TEMPE	AZ
J&M ROOFING LLC SARA JO WHIPP BRIAN JAMES SCHNURR JR DIANA LOREE ERUNEZ SAPILLO SLIM'S RIVERA BURRITOS & MORE KATRE'S BOOKS SAC DEFENSE PRODUCTS LLC DANIEL BARKLEY-ROMERO BONA-FIDE BARBEQUE TIME PEAL ESTATE WHOLES ALEDS	CONTRACTOR	TUCSON	AZ
SARA JO WHIPP	MASSAGE MANAGER	TUCSON	AZ
BRIAN JAMES SCHNURR JR	MASSAGE MANAGER	MARANA	AZ
DIANA LOREE ERUNEZ	MASSAGE MANAGER	TUCSON	AZ
SAPILLO SLIM'S	PEDDLER	TUCSON	AZ
RIVERA BURRITOS & MORE	PEDDLER	TUCSON	AZ
KAIRE'S BOOKS	PEDDLER	TUCSON	AZ
SAC DEFENSE PRODUCTS LLC	PEDDLER	TUCSON	AZ
DANIEL BARKLEY-ROMERO	PEDDLER	TUCSON	AZ
RONA-LIDE RAKREOTE VITEDO	PEDDLER	RED ROCK	AZ
TVK REAL ESTATE WHOLESALERS	REAL ESTATE	IVIAKANA	AZ
FAIVIOUS WOK	RESTAURANT	IUCSON	AZ AZ
VAPOR PROSILIC	RETAIL	IVIAKANA	AZ AZ
THE HILLMAN COOLD INC	RETAIL	NAADANA	AZ AZ
THE HILLIVIAN GROUP INC	KEIAIL   DETAII	NADANA	AZ AZ
DECON AUTO DETAILING	KETAIL   DETAIL	MADANA	AZ AZ
NOOVOLI DPODLICTS	DETAIL	THESON	AZ AZ
VADOR SUDDI V WAREHOUSE	DETAIL	THESON	AZ
ALL CLEAD DOOL & SDA	DETAIL	MARANA	AZ
IOURNEYS #51	RETAIL	THESON	AZ
LIRBAN ENERGY SOLLITIONS INC	SERVICE	PHOENIX	AZ
LA BRISA PHOTOGRAPHY	SERVICE	MARANA	AZ
SHOWTIME FIRE PROTECTION LLC	SERVICE	HEREFORD	AZ
BIG DAUGS MOBILE TRANSPORT	SFRVICE	TUCSON	AZ
MALLETT DESIGN WORKS	SERVICE	MARANA	AZ
PEREZ PAINTING INC	SERVICE	TUCSON	AZ
HUNTINGTON TECHNOLOGY FUNDING	SERVICE	BLOOMFIELD HILLS	MI
AMERICA'S BEST CONTACTS.	SERVICE	TUCSON	AZ
NATIONAL VISION			
KRH ELECTRICAL	SERVICE	MARANA	AZ
ALLIED FIRE PROTECTION INC	SERVICE	MESA	AZ
STARTLINE RACING	SERVICE	PHOENIX	AZ
GILLIGAN REMODELING	SERVICE	TUCSON	ΑZ
AIRY OPTICS INC	SERVICE	TUCSON	ΑZ
TUCSON PRESSURE PRO'S LLC	SERVICE	MARANA	ΑZ
SOUTHWEST DANCE ACADEMY	SERVICE	TUCSON	AZ
DIANA LOREE ERUNEZ SAPILLO SLIM'S RIVERA BURRITOS & MORE KATRE'S BOOKS SAC DEFENSE PRODUCTS LLC DANIEL BARKLEY-ROMERO BONA-FIDE BARBEQUE TVK REAL ESTATE WHOLESALERS FAMOUS WOK VAPOR PROS LLC EQUITY AUTO CENTER LLC THE HILLMAN GROUP INC FURNITURE CONNEXTION RECON AUTO DETAILING NOOYOU PRODUCTS VAPOR SUPPLY WAREHOUSE ALL CLEAR POOL & SPA JOURNEYS #51 URBAN ENERGY SOLUTIONS INC LA BRISA PHOTOGRAPHY SHOWTIME FIRE PROTECTION LLC BIG DAUGS MOBILE TRANSPORT MALLETT DESIGN WORKS PEREZ PAINTING INC HUNTINGTON TECHNOLOGY FUNDING AMERICA'S BEST CONTACTS, NATIONAL VISION KRH ELECTRICAL ALLIED FIRE PROTECTION INC STARTLINE RACING GILLIGAN REMODELING AIRY OPTICS INC TUCSON PRESSURE PRO'S LLC SOUTHWEST DANCE ACADEMY SAFEGUARD SECURITY	SERVICE	MARANA MESA PHOENIX TUCSON TUCSON MARANA TUCSON SAN RAMON	CA

# RESOURCE MANAGEMENT

#### WATER

#### **New Connections:**

The chart below shows the number of water meters installed, sewer cards issued, and sewer equivalent dwelling units for the given month. A sewer card is issued during the building permit process for projects that are within the Town's service area, allowing the project to connect to the system. The impact fees associated with these cards are based on meter size, 5/8", 3/4", 1", etc. The impact fees that went into effect on August 1, 2014 allow the Utilities Department to better track the revenue and capacity related to sewer cards issued through Equivalent Dwelling Units (EDUs). A 5/8" meter is the standard and has a value of 1 EDU, each larger meter size is then based off of this 1 EDU. The red bar shows the sewer EDUs for the cards issued during that month. The EDU measurement more accurately reflects the revenues collected and the capacity at the Marana Wastewater Treatment Facility.



Sewer Cards Issued; June: 11

Sewer EDUs Issued; June: 11.8

Water Meters Installed; June: 28

### WATER

#### SERVICE PROVISION

The following two figures give a picture of the status of the Water Department each month. This data will always be shown through the previous month due to data processing times. The graph below shows the gallons that the department has billed for that month. This is shown in millions of gallons per month, and reflects what the department is intending to collect for water commodity revenue. This information allows the department to track the water produced vs. the water for which the department is compensated.



#### MILLIONS OF GALLONS BILLED PER MONTH

The chart below shows the number of customers billed each month. These numbers fluctuate month to month for a few reasons; new meter connections from new homes, customers moving in and opening accounts, and customers moving out and closing accounts. These two figures, coupled with the data from the water and sewer meter connections chart, give an overall, high-level, snapshot of the status of the department.

2015-2016	WATER &	SFWFR	CUSTOMERS
2013-2010	VV/TILIX CX	JEVVEI	COSTOIVILIO

DATE	WATER CUSTOMERS	SEWER CUSTOMERS
2016 May	6,680	2,643
2016 Apr	6,655	2,625
2016 Mar	6,620	2,631
2016 Feb	6,533	2,574
2016 Jan	6,511	2,578
2015 Dec	6,512	2,570
2015 Nov	6,490	2,558
2015 Oct	6,490	2,552
2015 Sept	6,479	2,545
2015 Aug	6,458	2,531
2015 July	6,429	2,508
2015 June	6,419	2,499