COUNCIL EXECUTIVE REPORT

JULY / 2018



MaranaAZ.gov/Council-Reports

INTRODUCTION

This issue of the Council Executive Report provides a summary of the Town's performance during July 2018. The information is organized in sections based on the Town's General Plan:

LAND MANAGEMENT: How Marana plans to use the land and where the Town expects growth.

BUILT ENVIRONMENT: Man-made structures built on the land. It is used to describe all structures, facilities and other physical infrastructure, and includes urban and rural development, telecommunications, utility networks, transportation systems, and sewer treatment and conveyance systems.

RESOURCE MANAGEMENT: Provides guidance in managing Marana's renewable and non-renewable resources. Elements include open space and trails, cultural resources, water resources and energy.

PEOPLE AND COMMUNITY: Marana values its citizens, businesses and visitors and strives to create a high quality of life. This theme ensures that citizen, business and visitor needs are addressed equally and includes public safety, parks and recreation, economic vitality and community involvement.

COUNCILMEMBERS

Mayor Ed Honea
Vice Mayor Jon Post
Councilmember David Bowen
Councilmember Patti Comerford
Councilmember Herb Kai
Councilmember John Officer
Councilmember Roxanne Ziegler

TABLE OF CONTENTS

LAND	MANAGEMENI Development Projects	. 4
BUILT I	ENVIRONMENT Capital Improvement Projects July Permitting Report.	
resol	JRCE MANAGEMENT Water Connections & Service Provision	. 9
PEOPI	LE AND COMMUNITY New Businesses	. 10 11

LAND MANAGEMENT

This list outlines Development Services projects in July. Projects can be in process for various lengths of time and will show up for several months after initial submittal until completed.

RESIDENTIAL

1. Potter Ranch Final Plat

Size: 9 lots / 100.5 acres **Applicant:** Urban Engineering Status: To Town Council 8/7

Final Submittal

2. The Village at Barnett Final Plat

Size: 250 lots / 69.2 acres

Applicant: RB Land Barnett Partners, LLC

Status: Waiting for final submittal

Submittal 2

3. Gladden Farms Blocks 40 & 41

Preliminary Plat

Size: 120 lots / 23.9 acres **Applicant: Rick Engineering** Status: To Town Council 8/7

Final Submittal

4. Saguaro Reserve at Dove Mountain

Preliminary Plat

Size: 187 lots / 79 acres

Applicant: DM Phase IV Investment, LLC

Status: Approved; awaiting final plat submittal

Submittal 2

5. Linda Vista Village Preliminary Block Plat

Size: 263 residential lots + 7 blocks / 196 acres

Applicant: Red Point Development

Status: To Town Council 8/7

Final Submittal

6. Desert Oasis at Twin Peaks Final Plat

Size: 74 lots / 36.8 acres

Applicant: AJS Oasis, LLC for Mattamy Homes

Status: Waiting for 3rd submittal

Submittal 2

7. Twin Peaks Vista Preliminary Plat

Size: 58 lots / 24 acres **Applicant:** Mattamy Homes **Status:** Waiting for 2nd submittal

Submittal 1

8. The Estates at Camino de Manana Final Plat

Size: 5 lots / 6.59 acres

Applicant: Dynamic Civil Designs LLC **Status:** Waiting for 2nd submittal

Submittal 1

9. Silverbell Ridge Estates Final Block Plat

Size: 3 blocks / 56.4 acres **Applicant:** Oracle Engineering Status: 3rd submittal in review

Submittal 3

10 Saguaro Bloom Block 8A Final Plat

Size: 5 lots / 2.3 acres (revised area only) **Applicant:** Michael Baker Engineering **Status:** Waiting for final submittal

Submittal 3

11. Lazy K Bar Ranch Preliminary Plat

Size: 178 lots / 138 acres **Applicant:** Pulte Homes Status: To Town Council 9/4

Submittal 3

12. Gladden Farms Block 35 Final Plat

Size: 105 lots / 28.7 acres **Applicant:** Forest City Southwest **Status:** Waiting for 3rd submittal

Submittal 2

13. Rancho Marana 154 Block 3 Preliminary Plat

Size: 128 lots / 24.0 acres **Applicant:** Meritage Homes **Status:** Waiting for 3rd submittal

Submittal 2

14. Scenic Drive Annexation

Size: 30.59 acres

Applicant: Scenic Drive Residents

Status: In review Proposed Map

15. Tortolita Ridge Rezoning

Size: 30.59 acres

Applicant: Scenic Drive Residents **Status:** Waiting for 2nd submittal

Conceptual Site Plan

COMMERCIAL

16. Golden Leaf Wellness Facility **Conditional Use Permit**

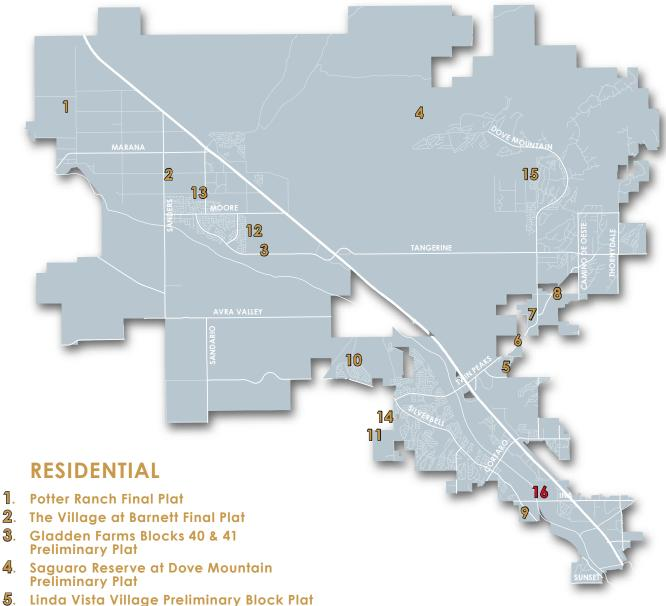
Expansion of the existing 6,600 square foot medical marijuana facility. Formerly called Nature

Size: 17,000 square feet **Applicant:** John Feneck Status: 2nd submittal in review

Submittal 2

LAND MANAGEMENT

This map shows the locations of Development Services projects in July. Please refer to the previous page or the online projects map for more details.



- 6. Desert Oasis at Twin Peaks Final Plat
- 7. Twin Peaks Vista Preliminary Plat
- The Estates at Camino de Manana **Final Plat**
- 9. Silverbell Ridge Estates Final Block Plat
- 10. Saguaro Bloom Block 8A Final Plat
- 11. Lazy K Bar Ranch Preliminary Plat
- 12. Gladden Farms Block 35 Final Plat
- 13. Rancho Marana 154 Block 3 Prelim. Plat
- 14. Scenic Drive Annexation
- 15. Tortolita Ridge Rezoning

COMMERCIAL

16. Golden Leaf Wellness Facility **Conditional Use Permit**

BUILT ENVIRONMENT

CAPITAL DESIGN & CONSTRUCTION REPORT

The table tracks the process of major construction and design projects in the Town of Marana.

DESIGN

1. Silverbell Road Sidewalk

Description: Construction of new sidewalk on the west side of Silverbell Road between Twin Peaks

and Coachline **Budget:** \$310,000

Status: In Design Start Date: January 2019

2. El Rio Riparian Restoration Project

Description: 250 lots / 69.2 acres

Budget: \$357,963

Status: In Design Construction Timeline: FY 2020

3. Avra Valley Road Reconstruction

Description: Reconstruction of Avra Valley Road from Sanders Road to the western Town limits.

Budget: \$2,337,800

Status: In Design Construction Timeline: FY 2020

4. Lon Adams Road Reconstruction

Description: Reconstruction of Lon Adams Rd from Grier Rd to Barnett Rd. This project will replace the existing pavement section, add sidewalks, ADA sidewalk ramps, lighting, landscaping, and will improve the drainage for the road and Ora Mae Harn Park.

Budget: \$2,330,000 Status: In Design

5. Camino de Oeste Restoration

Description: Widening of the current Camino De Oeste roadway to 30 feet in width from Rain Cloud St to Moore Rd.

Budget: \$1,460,000

Status: In Design Construction Timeline: FY 2020

6. North Thornydale Road Widening

Description: Widening of the current Thornydale Road to 30 feet in width from Tangerine Crossing Dr to Moore Rd. This road will have 6 foot shoulders, a multi-use path, and landscape improvements.

Budget: \$1,460,000 Status: Planning

Timeline: Design, FY 2019; Construct, FY 2020

7. Shared Use Path, Cal Portland Extension

Description: Connecting the Shared Use Path

across the Cal Portland property

Budget: \$1,590,000 **Status:** Feasibility Study

CONSTRUCTION

8. Marana Public Safety Facility

Description: Design and construction of an approximately 55,000 square foot police facility at the Marana Municipal Complex.

Budget: \$22,820,000

Status: Construction Completion: Sept. '18

9. McDuff Road Reconstruction

Description: Complete rebuild of McDuff Road, including new pavement, sidewalks, and lighting.

Budget: \$255,000

Status: Construction **Completion**: Aug. '18

10. Splash Pad at Crossroads District Park

Description: 2400 sq ft splash pad with series of floor geysers, floor lighting, integrated seating and

shade for public use. **Budget:** \$775,000

Status: Construction Completion: Aug. '18

12. Ina Road Improvements

Description: Pavement restoration on Ina Road from Camino de Oeste to the eastern Town limits, including ADA sidewalk ramp upgrades, sidewalk infill, and landscape improvements.

Budget: \$4,408,078

Status: Bid Advertisement Start: Sept. '18

13. Aerie Drive Improvements

Description: Pavement restoration and ADA

upgrades on Aerie Drive. **Budget**: \$855,000

Status: Bid Advertisement Start: Sept. '18

14. Starry Night Lane

Description: Pavement repair due to settlement.

Budget: \$170,000

Status: Construction Completion: Sept. '18

15. Tangerine Road Phase 1

Description: Widening of Tangerine Road to four lanes from Dove Mountain Blvd in the Town of Marana to La Canada Drive in the Town of Oro Vallev.

Budget: \$58,000,000

Status: Construction Completion: Nov. '18

16. Coachline Boulevard Reconstruction

Description: Pavement restoration on Coachline Blvd from Silverbell Rd north of Linda Vista Blvd to the intersection of Silverbell Rd and Continental Reserve Loop.

Budget: \$4,064,049

Status: Construction Completion: Nov. '18

17. Shared Use Path Phase III

Description: Construction of a 2.7 mile shared-use path running along the northeastern bank of the Santa Cruz River.

Budget: \$1,000,000

Status: Construction Completion: Nov. '18

18. Arizona Pavilions Traffic Signal

Description: Construction of a traffic signal at the intersection of Arizona Pavilions Drive and Walmart driveway, converting the existing traffic control from a multi-way stop to a signalized intersection.

Budget: \$500,000

Status: Bid Advertisement Completion: Nov. '18

19. Water Reclamation Facility

Description: Perform detailed design and construct Phase I of the expansion to a treatment capacity of 1.5 MGD.

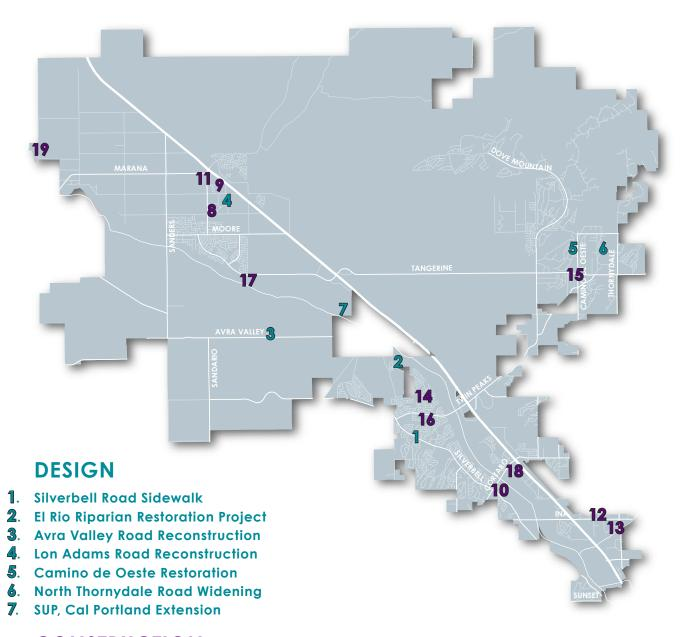
Budget: \$24,000,000

Status: Plant Testing Phase **Completion:** Oct. '18

BUILT ENVIRONMENT

CAPITAL DESIGN & CONSTRUCTION MAP

The map below indicates the location of capital improvement projects in the Town of Marana.



CONSTRUCTION

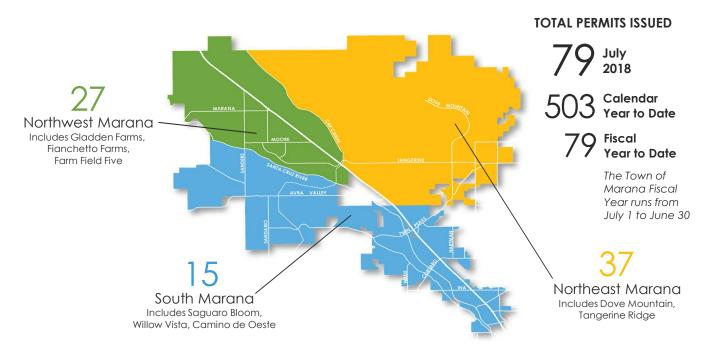
- 8. Marana Public Safety Facility
- **9**. McDuff Road Reconstruction
- 10. Splash Pad at Crossroads District Park
- 11. Marana Road Roundabout
- **12**. Ina Road Improvements
- 13. Aerie Drive Improvements
- 14. Starry Night Lane
- 15. Tangerine Road Phase 1

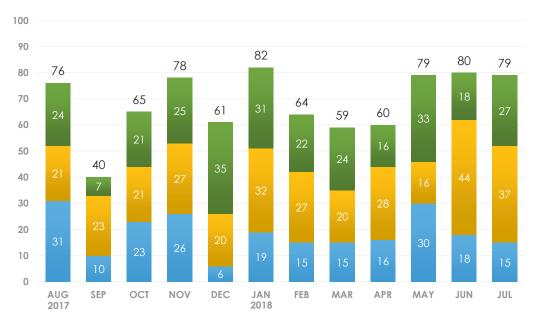
- 16. Coachline Blvd. Reconstruction
- 17. Shared Use Path III
- 18. Arizona Pavilions Traffic Signal
- 19. Wastewater Reclamation Facility

ADDITIONAL RESOURCES: Online Projects Map / Public Notices / Public Hearing Search

BUILT ENVIRONMENT

SINGLE FAMILY RESIDENTAL PERMITS





COMMERCIAL PERMITS



New Buildings

9Tenant Improvements



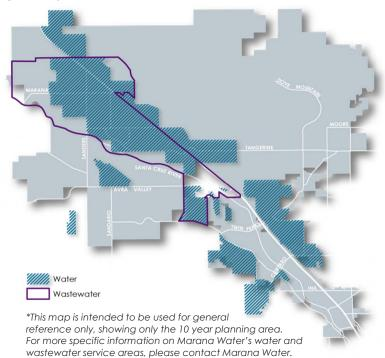


42 Solar Permits

RESOURCE MANAGEMENT

WATER/WATER RECLAMATION

SERVICE AREAS*

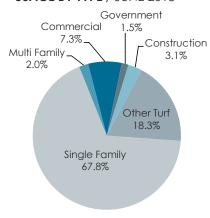


NEW CONNECTIONS / JULY 2018

42 Water Meters Installed

36.5 Sewer EDUs Issued

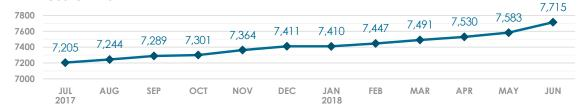
USAGE BY TYPE / JUNE 2018



MILLIONS OF GALLONS BILLED PER MONTH



WATER CUSTOMERS



SEWER CUSTOMERS



ECONOMIC VITALITY

NEW BUSINESSES:

The following filed for new business licenses in July.

NAME	BUSINESS TYPE	CITY OF ORIGIN	STATE OF ORIGIN		
CBC INTERIORS KINDRED HEARTS INT* E L INTERIOR FINISHES KITCHEN CONCEPTS ARENAS PLUMBING INNOVATIVE CONTRACTOR SIMPLY THE BEST PLUMBING LLC KAWASAKI TRADING CO. PINKBERRY* SAECO LORI'S CUSTOM SHIRTS* SUNNY PLASTERING LLC OPEN ENCLOSE LLC LONE STAR ELECTRICAL INA KINDERCARE - KINDERCARE* SUNRISE ASPHALT A.L. SANTA MARIA DESIGN & KATE SPADE* COPPER CORN A & R FIRE PROTECTION LLC MARANA COMMUNITY MUSIC THEATRE A & A CABINETS SOLUTIONS MARGARITA'S CONSTRUCTION LLC M.G.M. ASSOCIATES INC. JMT SOLUTIONS LLC* MISSION HEATING AND COOLING BLUEPRINT CLEANING SPECIALISTS* CN&R ROOFING LLC TUCSON STONEWORKS M & H CONTRACTORS AV SPECIALISTS	CONTRACTOR SERVICE CONTRACTOR CONTRACTOR CONTRACTOR CONTRACTOR CONTRACTOR WHOLESALERS RESTAURANT SERVICE PEDDLER CONTRACTOR CONTRACTOR CONTRACTOR CONTRACTOR SERVICE CONTRACTOR RETAIL PEDDLER SERVICE NON-PROFIT CONTRACTOR CONTRACTOR CONTRACTOR SERVICE NON-PROFIT CONTRACTOR SERVICE CONTRACTOR CONTRACTOR CONTRACTOR CONTRACTOR CONTRACTOR SERVICE CONTRACTOR CONTRACTOR CONTRACTOR CONTRACTOR CONTRACTOR CONTRACTOR CONTRACTOR CONTRACTOR CONTRACTOR	TUCSON MARANA GLENDALE TUCSON TUCSON PHOENIX TUCSON LIVONIA TUCSON	AZ A		

^{*}Indicates the business is physically located within the Town of Marana*

PEOPLE AND COMMUNITY

MARANA ANIMAL SERVICES

Service Metrics –June 2018 Fiscal Year '17-'18 Totals

Pet Licenses Issued: 328 4,435 Stray Pets: 19 344 Stray Pets Returned to Owner: 3 171

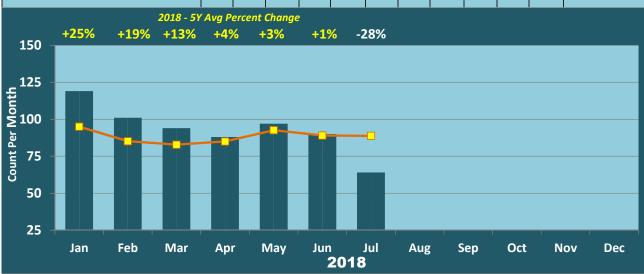
Licensing Revenue: \$6,451.00 \$95,876,10 Program Donations: \$243.00 \$3,406.00

Pet Adoptions: 67 252

PUBLIC SAFETY

Crime Data – July 2018

Crime	Jan	Feb	Mar	Apr	May	Jun	Jul	Aug	Sep	Oct	Nov	Dec	Total
2018 Part 1 Crime Total		101	94	88	97	90	64	0	0	0	0	0	653
5Y (2012-2016) P1 Average		85	83	85	93	89	89						618
Homicide		0	0	0	0	0	0						0
Sexual Assault		1	0	0	1	0	1						4
Robbery		0	0	0	2	0	0						3
Aggravated Assault		3	3	0	3	2	3						17
Burglary		5	3	4	3	4	4						37
Larceny (exc. Shoplifting)		32	34	31	36	29	23						230
Larceny/Shoplifting		57	51	45	45	43	26						315
Motor Vehicle Theft		3	3	5	7	12	7						42
*Rec MV Theft		1	3	3	3	1	2						16
Arson	2	0	0	3	0	0	0						5



Data Source/Extraction Date: Spillman OBSV, 8/2/18. Data displayed reflect case counts. Crime counts may change pending quality control and reclassifications. Crime counts may differ from MPD Record's Unit counts provided to FBI based on Uniform Crime Reporting Scoring Criteria.

*Motor Vehicle Recoveries are not included in Part One Crime Total for FBI reporting.

Crime Analyst Janice Moser