EXECUTIVE R E P O R T



JULY 2016

INTRODUCTION

This issue of the Council Executive Report provides a summary of the Town's performance during July 2016. The information is organized in sections based on the Town's General Plan:

LAND MANAGEMENT: How Marana plans to use the land and where the Town expects growth.

BUILT ENVIRONMENT: Man-made structures built on the land. It is used to describe all structures, facilities and other physical infrastructure, and includes urban and rural development, telecommunications, utility networks, transportation systems, and sewer treatment and conveyance systems.

PEOPLE AND COMMUNITY: Marana values its citizens, businesses and visitors and strives to create a high quality of life. This theme ensures that citizen, business and visitor needs are addressed equally and includes public safety, parks and recreation, economic vitality and community involvement.

RESOURCE MANAGEMENT: Provides guidance in managing Marana's renewable and non-renewable resources. Elements include open space and trails, cultural resources, water resources and energy.

NATURAL SYSTEMS: Natural resources that we rely on to exist: land, air, water and biological systems.

COUNCILMEMBERS

Mayor Ed Honea
Vice Mayor Jon Post
Councilmember David Bowen
Councilmember Patti Comerford
Councilmember Herb Kai
Councilmember Carol McGorray
Councilmember Roxanne Ziegler

TABLE OF CONTENTS

LAND MANAGEMENT	
New Submittals	4
BUILT ENVIRONMENT	
Activities	5
Single Family Residential Permit Reports	
Permits Issued - July	
PEOPLE AND COMMUNITY	
PUBLIC SERVICES AND SAFETY	
Crime Report	8
Citizen Requests	9
ECONOMIC VITALITY	
Business Licenses	10
RESOURCE MANAGEMENT	
Water New Connections	11
Water Service Provision.	

Report developed by:

Gilbert Davidson, Town Manager Tony Hunter, Management Assistant Ramon Armenta, Graphic Designer

LAND MANAGEMENT

This table outlines Development Services projects in July. Projects can be in process for various lengths of time and will show up for several months after initial submittal until completed.

PROJECT	DESCRIPTION	STATUS
PLAT		
Saguaro Bloom Block 3 Preliminary Plat	create 141 lots and common area on 39.7 acres of	2nd submittal in review
Saguaro Bloom 8A Final Plat	DR Horton is re-subdividing Block 8A of Saguaro Bloom in order to increase the common area open space by reducing the number of lots.	Waiting for final submittal
Olding/Pisciotta Estates Final Plat		Waiting for 5th submittal
Mountain V Final	The fifth phase of the Del Webb subdivision plats an additional 41 lots on 15.5 acres of land in Dove Mountain and will bring the overall subdivision platted lot count up to 384.	2nd submittal in review
Twin Peaks Vista	Mr. and Mrs. Richard Neter are platting a 24 acre, private street subdivision with 58 lots on the west side of Twin Peaks Road at Camino de Manana.	Waiting for 2nd submittal
REZONING		
Twin Peaks Oasis	AJS Oasis, LLC proposes to rezone 36.8 acres of land located on the east side of Twin Peaks Rd, north of the Oasis Rd intersection, for a residential subdivision with 74 lots.	To Town Council 8/2/16
Camino de Oeste	Pulte Homes proposes to rezone 72 acres of land located north of Cortaro Farms Rd between Camino de Oeste and Hartman Lane for a residential subdivision with 145 lots.	To Town Council 8/2/16
Twin Peaks & Lambert	Meritage Homes proposes to rezone 34.2 acres of land located on the east side of Twin Peaks Rd, at the Decker Drive intersection, for a residential subdivision with 58 lots.	Waiting for 2nd submittal
Twin Peaks Estates	Marana Property, LLC proposes to rezone 45 acres of land located on the southeast side of Camino de Manana, east of the Twin Peaks Rd intersection, for a residential subdivision with 86 lots.	Waiting for 2nd submittal
Tapestry Specific Plan	Town West Realty proposes to rezone the 395 acre Foothills Specific Plan, generally located north of Moore Rd, between Dove Mtn Blvd and Thornydale Road.	1st submittal in review

BUILT ENVIRONMENT

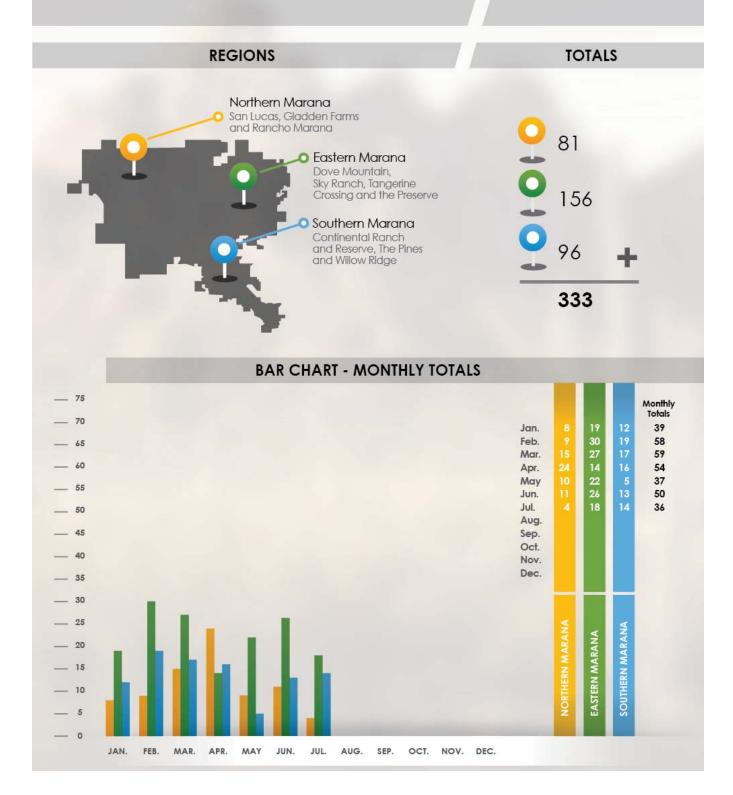
CIP CONSTRUCTION REPORT

The table tracks the process of major design and construction projects in the Town of Marana.

Project Name - Design	Project Budget	Design Percent Complete	Aug	Sept	Oct	Nov	Dec	Jan
Ina Rd Pavement Reconstruction	2,390,430				Design			
Aerie Drive Pavement Restoration	835,000				Design			
Coachline Blvd, Reconstruction	2,075,000							Design
CAP Canal Trailhead Improvements	80,000			Design				
Ora Mae Park Ball Fields Improvements	859,800			Design				
Marana Road Realignment	1,717,000	60%		Design		Advertise	Contract	Construct
Marana Public Safety Facility	23,820,000	2%				Design		
Tangerine Sky Community Park	3,211,963	60%	De	esign		Cons	truct	
SUP EL Rio to Avra Valley Road	1,200,000	100%	Contract			Construct		
Santa Cruz River Shared Use Path Phase III	1,772,723	99%				Design		
Cracker Barrel Rd Pavement Restoration	848,000	100%	Advertise	Contract		Cons	truct	
Project Name - Construction	Project Budget	Construction Percent Complete	Aug	Sept	Oct	Nov	Dec	Jan
Tangerine/Downtown Sewer Convey - Phase 1	6,500,000	64%	Construct					_
Tangerine/Downtown Sewer Convey - Phase 2	,,,,,,,,,,,,,,,,,,,,,,,,,,,,,,,,,,,,,,,	1%			Constru	oct		
Ora Mae Harn Park Parking Reconstruct	235,000	90%	Construct			_		
2017 Pavement Preservation			Contract	Construct		Weather Suspens	ion	Advertise
Crossroads Park Play Area Addition	100,000	30%	Construct					
Tangerine Rd.: I-10 to La Canada Phase 1, (Construction)	59,500,000	10%				Construct		



SINGLE-FAMILY RESIDENTIAL PERMITS REPORT





PERMITS ISSUED

JUL



PFOPIF AND COMMUNITY

PUBLIC SERVICES AND SAFETY Crime Data – July 2016

A year-to-date review of crime statistics through the month of June show that the community has seen small increases in robbery and sexual assault but overall decreases in Part 1 crimes due to significant reductions in burglary and larceny. Several incidents of significance occurred this month when officers responded to a residence in Continental Ranch referencing a double homicide – suicide. Several hours later officers responded to a report of a double traffic fatality involving two motorcyclists that were reported to be racing in the area of River and Orange Grove.

A bank robbery took place at the Bank of America on Cortaro Rd. Officers and detectives following up on that investigation identified a suspect whom they tracked to a location in the City of Tucson. Efforts to apprehend him resulted in a shooting involving two of our officers after the suspect rammed one of the detective's vehicles and began shooting at officers with a shotgun. The suspect later carjacked a vehicle and led Tucson Police on a pursuit before he crashed. He continued to shoot at police officers who returned fire. The suspect was hit by gunfire and died as a result of his wounds. No officers were

Marana Police Department July 2016 Crime Report CRIME Feb Mar May Jun Jul Jan Apr Aug Sep Oct Nov Dec Total 2016 Part 1 Crime Total 5Y (2011-2015) P1 Average **Homicide** Sexual Assault Robbery Aggravated Assault **Burglary** Larceny (exc. Shoplifting) Larceny/Shoplifting **Motor Vehicle Theft** Arson *Rec MV Theft 2016 Part 1 Crime Total 5Y (2011-2015) P1 Average -21% -21% -10% +9% -23% n May Sep Oct Nov Dec

Data Source/Extraction Date: Spillman OBSV, 08/02/16. Data displayed reflect case counts. Crime counts may change pending quality control and reclassifications. Crime counts may differ from MPD Record's Unit counts provided to FBI based on Uniform Crime Reporting Scoring Criteria.

*Motor Vehicle Recoveries are not included in Part One Crime Total.

Crime Analyst Janice Moser

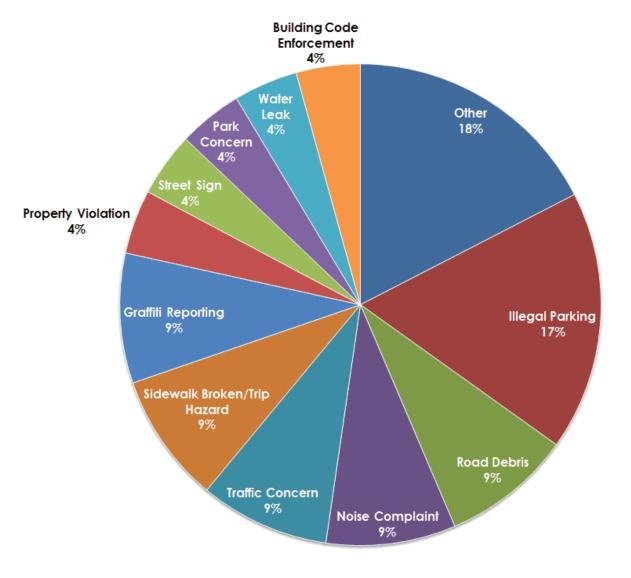
PEOPLE AND COMMUNITY

PUBLIC SERVICES AND SAFETY

Citizen Requests Metrics - July 2016

Total Reports Submitted: 23
Total Reports Closed: 21
Average reports submitted per day: 0.719
Average time to close (in days): 2.8

BREAKDOWN OF REQUEST TYPES



^{**}For a full-text report of individual citizen requests, please contact the Town Manager's Office.

ECONOMIC VITALITY

BUSINESS LICENSES:

The following filed business licenses in July.

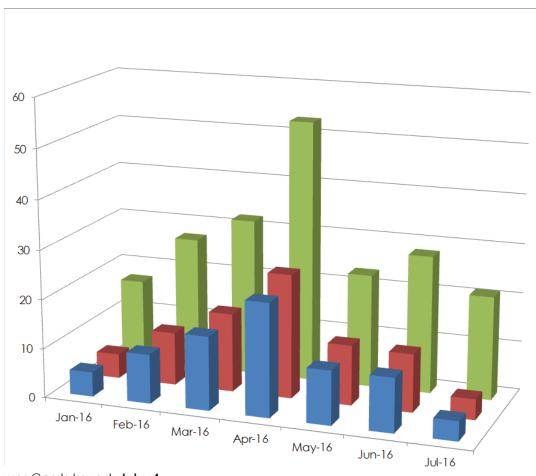
NAME	BUSINESS TYPE	CITY OF ORIGIN	STATE OF ORIGIN
ARIZONA SOLAR CONCEPTS INC	CONTRACTOR	TEMPE	AZ
PAPPAS AWNINGS	CONTRACTOR	TUCSON	ΑZ
PRESIDIO CONSTRUCTION	CONTRACTOR	TUCSON	ΑZ
ADOBE AWNING & SHADE	CONTRACTOR	PHOENIX	ΑZ
DAMITIO CONSTRUCTION INC	CONTRACTOR	TUCSON	AZ
MORENO BROS PLASTERING INC	CONTRACTOR	TUCSON	ΑZ
A.B. DAVIS BUILDERS	CONTRACTOR	MESA	AZ
ADVANCED SIGN & LIGHTING	CONTRACTOR	MESA	ΑZ
LUKES CHICAGO STYLE SANDWICHES	PEDDLER	TUCSON	AZ
TAQUERIA PLAZA'S	PEDDLER	MARANA	AZ
SONORAN MEXICAN CUISINE	PEDDLER	TUCSON	AZ
DEL WEBB AT DOVE MOUNTAIN	RECREATION	MARANA	AZ
EL POLLO LOCO #3818	RESTAURANT	TUCSON	AZ
MARISCOS CHIHUAHUA	RESTAURANT	TUCSON	AZ
DOVE MOUNTAIN GOURMET BISTRO	RESTAURANT	MARANA	AZ
MCDONALDS #1	RESTAURANT	MARANA	AZ
MISS SAIGON VIETNAMESE	RESTAURANT	MARANA	AZ
DOVE MOUNTAIN GOURMET BISTRO	RESTAURANT	MARANA	AZ
ISLAND PLATE LUNCH & BAKERY	RESTAURANT	MARANA	AZ
JOHNNY ROCKETS STRAW IN THE RAW SISTERS SEW PRECIOUS	RESTAURANT RESTAURANT	TUCSON TUCSON	AZ AZ
SIKAW IN THE KAW	RETAIL	TUCSON	AZ AZ
CELL MEDICS	RETAIL	TUCSON	AZ AZ
ARIZONA LAMINATE LLC	RETAIL	TUCSON	AZ AZ
SAVERS	RETAIL	TUCSON	AZ
VF OUTLET	RETAIL	TUCSON	AZ
4D MASONRY & CONTRACTING	SERVICE	MARANA	AZ
CLAUDIA'S CLEANING CREW	SERVICE	TUCSON	AZ
FARM BUREAU FINANCIAL SERVICES	SERVICE	MARANA	ΑZ
BUDDY HEILIG & SONS ELECTRICAL	SERVICE	TUCSON	ΑZ
ALSHLEY ELICIO PHOTOGRAPHY	SERVICE	TUCSON	ΑZ
BUHRKE'S PET RESORT	SERVICE	MARANA	ΑZ
EXCEL ELECTRIC LLC	SERVICE	TUCSON	ΑZ
SPRINGLEAF FINANCIAL	SERVICE	MARANA	ΑZ
QUIK CASH	SERVICE	TUCSON	ΑZ
ARIZONA CABINET INNOVATIONS	SERVICE	TUCSON	ΑZ
SCHAPER CONSTRUCTION	SERVICE	SAN JOSE	CA
SEWING JUNGLE	SERVICE	MARANA	ΑZ
EAZY BREAZY CLEANING SERVICE L	SERVICE	TUCSON	ΑZ
TUCSON SNAKE FENCE LLC	SERVICE	VAIL	AZ

RESOURCE MANAGEMENT

WATER

New Connections:

The chart below shows the number of water meters installed, sewer cards issued, and sewer equivalent dwelling units for the given month. A sewer card is issued during the building permit process for projects that are within the Town's service area, allowing the project to connect to the system. The impact fees associated with these cards are based on meter size, 5/8", 3/4", 1", etc. The impact fees that went into effect on August 1, 2014 allow the Utilities Department to better track the revenue and capacity related to sewer cards issued through Equivalent Dwelling Units (EDUs). A 5/8" meter is the standard and has a value of 1 EDU, each larger meter size is then based off of this 1 EDU. The red bar shows the sewer EDUs for the cards issued during that month. The EDU measurement more accurately reflects the revenues collected and the capacity at the Marana Wastewater Treatment Facility.



Sewer Cards Issued; July: 4

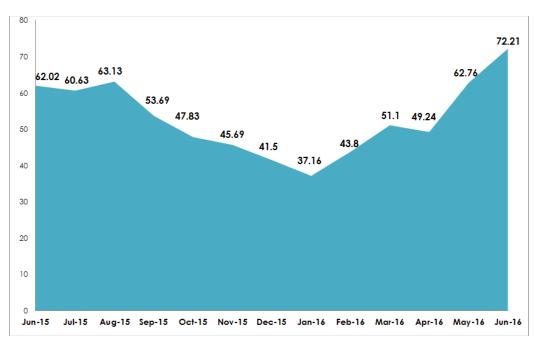
Sewer EDUs Issued; July: 4.2

Water Meters Installed; July: 21

WATER

SERVICE PROVISION

The following two figures give a picture of the status of the Water Department each month. This data will always be shown through the previous month due to data processing times. The graph below shows the gallons that the department has billed for that month. This is shown in millions of gallons per month, and reflects what the department is intending to collect for water commodity revenue. This information allows the department to track the water produced vs. the water for which the department is compensated.



MILLIONS OF GALLONS BILLED PER MONTH

The chart below shows the number of customers billed each month. These numbers fluctuate month to month for a few reasons; new meter connections from new homes, customers moving in and opening accounts, and customers moving out and closing accounts. These two figures, coupled with the data from the water and sewer meter connections chart, give an overall, high-level, snapshot of the status of the department.

	2015-2016	WAIER &	2FMFK	COSTOMERS
П				

DATE	WATER CUSTOMERS	SEWER CUSTOMERS
2016 June	6,747	2,678
2016 May	6,680	2,643
2016 Apr	6,655	2,625
2016 Mar	6,620	2,631
2016 Feb	6,533	2,574
2016 Jan	6,511	2,578
2015 Dec	6,512	2,570
2015 Nov	6,490	2,558
2015 Oct	6,490	2,552
2015 Sept	6,479	2,545
2015 Aug	6,458	2,531
2015 July	6,429	2,508